Via castellazzo 9 - 20040 Cambiago (MI)
Tel +39 02 95651611 Fax +39 02 95651639
www.bremas.eu info@bremas.it

ISO 9001 Certified Quality System

## Cod. SB1003B140AL6

# Standard and Approvals

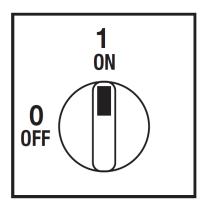
- Switch according to IEC/EN 60947-3
- Certified UL60947-4-1A and CAN/CSA C22.2 No. 60947-4-1-07
- Suitable as Manual Motor Controller







Plate and position



# Technical characteristics

- ON-OFF 3P
- ABS double insulation thermoplastic enclosure
- Rated operational current In: 100A
- · Rated thermal current Ith: 100A
- · Rating insulation voltage: 690V
- Positive opening double break contacts, silver alloy made
- Yellow plate 48x48mm and red padlockable knob (max. 3 padlocks)
- Switching angle: 90°
- Cover interlock in "ON" position
- Front drive
- IP65 Protection degree
- Fixing enclosure: 4 screw at 97x142mm

## Electrical scheme



Bremas Ersce SpA

Via castellazzo 9 - 20040 Cambiago (MI)

Tel +39 02 95651611 Fax +39 02 95651639

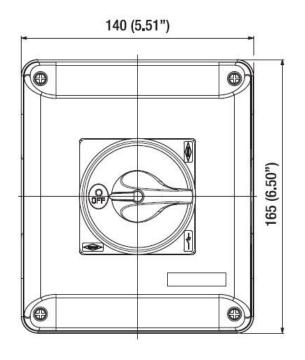
www.bremas.eu info@bremas.it

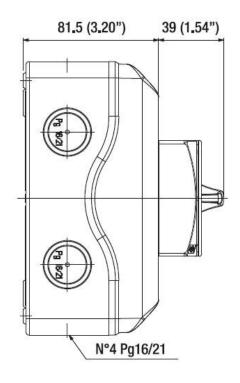
ISO 9001 Certified Quality System

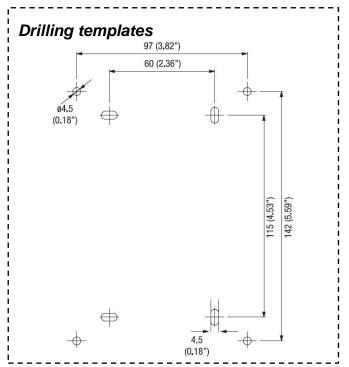
## Cod. SB1003B140AL6

#### measures in mm (in)

#### **Dimensions**









### Bremas Ersce SpA

Via castellazzo 9 - 20040 Cambiago (MI)
Tel +39 02 95651611 Fax +39 02 95651639
www.bremas.eu info@bremas.it

ISO 9001 Certified Quality System

### Cod. SB1003B140AL6

Technical data IEC 947-3 EN 60947-3				
Rated insulation voltage		Ui	V	690
Rated operating voltage		Ue	V	690
Rated impulse withstand voltage		Uimp	kV	6
Rated thermal current for open switch		Ith	A	100
Rated thermal current for open switch		Ithe	Α	80
Rated operation frequency			Hz	50/60
Power dissipation for each pole			w	7,5
Rated operating current le				,-
AC-21A Switching resistive loads, including moderate overloads	690V	le	A	100
AC-22A Switching of mixed resistive and inductive loads, including moderate overloads	690V	le	A	100
Rated operating power	0301			
AC-23A Switching of motor loads or other highly inductive loads		400V	Kw (A)	35 (63)
		690V	Kw (A)	30 (31)
		400V	Kw (A)	30 (54)
AC-3 Squirrel cage motors: starting, switching off motors during running		690V	Kw (A)	22 (23)
Rated breaking capability in category AC-23A (cos φ=0,45)		400V	A	504
		690V	A	-
Short circuit protection				
Rated short time withstand current (1s)		lcw	A	1500
Rated short-circuit make capacity		Icm	А	2500
Rated conditional short-circuit current			kA	15
With fuses class gG		500V	А	100
Fechnical data UL/CSA (sec. UL508)				
General use voltage		Ue	V	600
General use current	600Vac	le	А	100
Rated operating power				<b>'</b>
		120V	Hp/FLA	5/56
1 phase - 2 pole		240V	Hp/FLA	10/50
3 phase - 3 pole		200V	Hp/FLA	20/62
		240V	Hp/FLA	25/68
		480V	Hp/FLA	50/65
		600V	Hp/FLA	50/52
Line protection fuses (DS size 1: Class RK5, 600Vac, 200kA A.I.C.), (DS size 2: Class J, 600Vac)			А	225
Short Circuit Rating@600Vac			kA	10
Mechanical characteristics				
Mechanical life (120 cycles/hour)		Operations x10 <sup>6</sup>		0,1
Connecting capability with flexible wires		Min-Max	mm2	6-35
Connecting capability with solid wires		Min-Max	mm2	10-50
Connecting capability with flexible wires		Min-Max	AWG	10/01
Connecting capability with relative wires		Min-Max	AWG	08/01
Terminal screw				M5
Screw tightening torque			Nm	2,8
			lbf-in	24
Protection degree IEC 529 EN 60529				
Terminals				IP20
Handles				IP66
Ambient conditions				
Operational ambient temperature			°C	-25 ÷ +70
Storage ambient temperature			°C	-40 ÷ +85
Withstand to constant humid according to IEC 60068				sec. IEC 60068-2-78
Withstand to constant hamid according to IEC 60069  Withstand to cycling humid according to IEC 60069				90% at 55°C