

Bremas Ersce SpA Via castellazzo 9 - 20040 Cambiago (MI) Tel +39 02 95651611 Fax +39 02 95651639 www.bremas.eu info@bremas.it

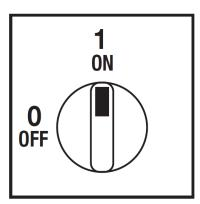
ISO 9001 Certified Quality System

Cod. DS0403BFL6





Plate and position



Standard and Approvals

- Switch according to IEC/EN 60947-3
- Certified UL60947-4-1A and CAN/CSA C22.2 No. 60947-4-1-07
- Suitable as Manual Motor Controller

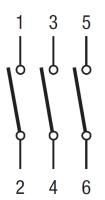
Technical characteristics: Body

- Disconnect switch 3P
- IP20 protection degree
- Rating operational current le: 40A (AC-21A)
- Rating thermal current Ith: 40A
- Rating insulation voltage: 690V
- Base Mounting
- Fixing: with screws
 - Din rail
- Switching angle: 90°
- Positive opening double break contacts, silver alloy made.
- Self-extinguishing class V2

Technical characteristics: Plate and knob

- Yellow plate 67x67mm and red padlockable knob (max. 3 padlocks)
- Protection degree IP66
- Quick fixing Ø22mm (0,87")

Electrical scheme



© 2014 Copyright Bremas Ersce. Subject to change without notice and errors excepted. Data reported in this paper are carefully checked and represent typical values of series production. The descriptions of the device and its applications, contexts of use, details of external controls, information on installation and operation are provided to the best of our knowledge. In any case, this does not mean that the features described may derive legal responsibilities that extend beyond the "Terms and Conditions" of Bremas Ersce. The customer / user is not absolved from the obligation to examine our information and recommendations and the relevant technical regulations before using the products for their own purposes.

Cod. DS0403BFL6

measures in mm (in)

Bremas Ersce SpA

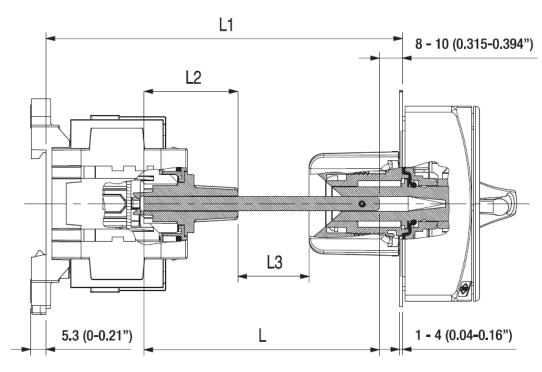
BREMAS

Via castellazzo 9 - 20040 Cambiago (MI) Tel +39 02 95651611 Fax +39 02 95651639

www.bremas.eu info@bremas.it

ISO 9001 Certified Quality System

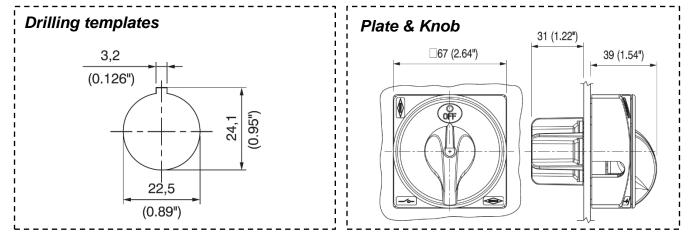
Dimensions



To determine the cut length L of the shaft, consider the following guidelines: L3 \ge 1mm 12mm \le L2 \le 32mm

L min.	L max.		
92 [3.63]	227 [8.94]		

In practice: L1 - 61mm \leq L \leq L1 - 41mm



© 2014 Copyright Bremas Ersce. Subject to change without notice and errors excepted. Data reported in this paper are carefully checked and represent typical values of series production. The descriptions of the device and its applications, contexts of use, details of external controls, information on installation and operation are provided to the best of our knowledge. In any case, this does not mean that the features described may derive legal responsibilities that extend beyond the "Terms and Conditions" of Bremas Ersce. The customer / user is not absolved from the obligation to examine our information and recommendations and the relevant technical regulations before using the products for their own purposes.



 Bremas Ersce SpA

 Via castellazzo 9 - 20040 Cambiago (MI)

 Tel +39 02 95651611

 Fax +39 02 95651639

 www.bremas.eu

 info@bremas.it

ISO 9001 Certified Quality System

Cod. DS0403BFL6

Technical data IEC 947-3 EN 60947-3				1
Rated insulation voltage		Ui	V	800
Rated operating voltage		Ue	V	800
Rated impulse withstand voltage		Uimp	kV	8
Rated thermal current for open switch		Ith	A	40
Rated thermal current for enclosed switch		Ithe	A	40
Rated operation frequency			Hz	50/60
Power dissipation for each pole			W	2,5
Rated operating current le				1
AC-21A Switching resistive loads, including moderate overloads	690V	le	A	40
AC-22A Switching of mixed resistive and inductive loads, including moderate overloads	690V	le	A	40
Rated operating power				1
AC-23A Switching of motor loads or other highly inductive loads		400V	Kw (A)	15 (28)
		690V	Kw (A)	15 (18)
AC-3 Squirrel cage motors: starting, switching off motors during running		400V	Kw (A)	11 (21)
		690V	Kw (A)	11 (12)
Rated breaking capability in category AC-23A (cos φ =0,45)		400V	A	228
		690V	A	144
Short circuit protection				1
Rated short time withstand current (1s)		lcw	A	500
Rated short-circuit make capacity		lcm	A	750
Rated conditional short-circuit current			kA	10
With fuses class gG		500V	A	40
Fechnical data UL/CSA (sec. UL508)				1
General use voltage		Ue	V	600
General use current	600Vac	le	A	40
Rated operating power				i
1 phase - 2 pole		120V	Hp/FLA	- / -
		240V	Hp/FLA	- / -
3 phase - 3 pole		200V	Hp/FLA	- / -
		240V	Hp/FLA	- / -
		480V	Hp/FLA	- / -
		600V	Hp/FLA	10 / 11
ine protection fuses (DS size 1: Class RK5, 600Vac, 200kA A.I.C.), (DS size 2: Class J, 600Vac)			A	40
Short Circuit Rating@600Vac			kA	10
Mechanical characteristics				1
Mechanical life (120 cycles/hour)		Operations x10 ⁶		0,03
Connecting capability with flexible wires		Min-Max	mm2	1,5 - 10
Connecting capability with solid wires		Min-Max	mm2	1,5 - 16
Connecting capability with flexible wires		Min-Max	AWG	16/08
Connecting capability with solid wires		Min-Max	AWG	16/06
Terminal screw				M4
Screw tightening torque			Nm	1,7
·			lbf-in	12
Protection degree IEC 529 EN 60529				IP20
-				11 20
Terminals				IP66
Terminals Andles				
Terminals Handles Ambient conditions			°C	
Terminals Tandles Ambient conditions Operational ambient temperature			°C °C	IP66
Protection degree IEC 529 EN 60529 Terminals Handles Ambient conditions Operational ambient temperature Storage ambient temperature Withstand to constant humid according to IEC 60068				IP66 -25 ÷ +55