

Bremas Ersce SpA
Via castellazzo 9 - 200

Via castellazzo 9 - 20040 Cambiago (MI)
Tel +39 02 95651611 Fax +39 02 95651639
www.bremas.eu info@bremas.it

ISO 9001 Certified Quality System

Cod. DS0324BAK6

Standard and Approvals

- Switch according to IEC/EN 60947-3
- Certified UL60947-4-1A and CAN/CSA C22.2 No. 60947-4-1-07
- · Suitable as Manual Motor Controller



Technical characteristics: Body

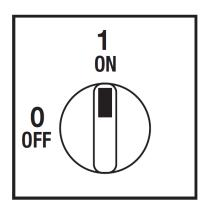
- Disconnect switch 3+1N
- IP20 protection degree
- Rating operational current le: 32A (AC-21A)
- Rating thermal current Ith: 32A
- Rating insulation voltage: 690V
- Base Mounting
- Fixing: with screws
 - Din rail
- Switching angle: 90°
- Positive opening double break contacts, silver alloy made.
- Self-extinguishing class V2



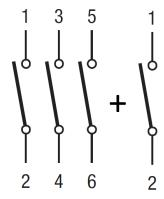
- Grey plate 67x67mm and black padlockable knob (max. 3 padlocks)
- Protection degree IP66
- Fixing with 2 screw 28mm (1,10") vertical or 32mm (1,26") horizontal



Plate and position



Electrical scheme



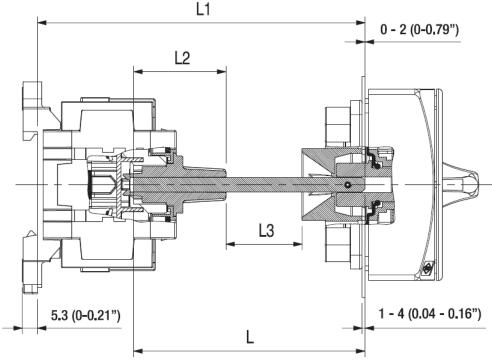
Via castellazzo 9 - 20040 Cambiago (MI)
Tel +39 02 95651611 Fax +39 02 95651639
www.bremas.eu info@bremas.it

ISO 9001 Certified Quality System

Cod. DS0324BAK6

measures in mm (in)





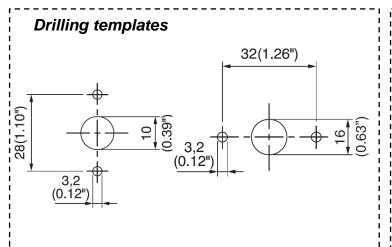
Cutting length of the extension shaft

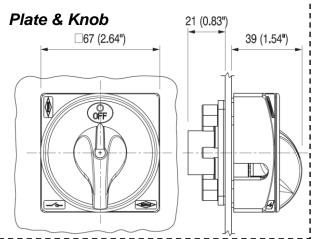
The base mounting execution is provided with integrated control knob and includes the housing for the shaft and the fixing screw. The depth of insertion of the shaft in the housing has a tolerance of about 20mm, this allows to reduce the need and the precision of the cutting to size (dimension L) of the shaft.

To determine the cut length L of the shaft, consider the following guidelines:

 $L3 \geq 1mm$ $12mm \leq L2 \leq 32mm$

In practice: L1 - 53mm \leq L \leq L1 - 33mm





© 2014 Copyright Bremas Ersce. Subject to change without notice and errors excepted. Data reported in this paper are carefully checked and represent typical values of series production. The descriptions of the device and its applications, contexts of use, details of external controls, information on installation and operation are provided to the best of our knowledge. In any case, this does not mean that the features described may derive legal respossibilities that extend beyond the "Terms and Conditions" of Bremas Ersce. The customer / user is not absolved from the obligation to examine our information and recommendations and the relevant technical regulations before using the products for their own purposes.



Bremas Ersce SpA

Via castellazzo 9 - 20040 Cambiago (MI)
Tel +39 02 95651611 Fax +39 02 95651639
www.bremas.eu info@bremas.it

ISO 9001 Certified Quality System

Cod. DS0324BAK6

Technical data IEC 947-3 EN 60947-3				
Rated insulation voltage		Ui	V	800
Rated operating voltage		Ue	V	800
Rated impulse withstand voltage		Uimp	kV	8
Rated thermal current for open switch		Ith	Α	32
Rated thermal current for enclosed switch		Ithe	Α	32
Rated operation frequency			Hz	50/60
Power dissipation for each pole			W	1,3
Rated operating current le				
AC-21A Switching resistive loads, including moderate overloads	690V	le	Α	32
AC-22A Switching of mixed resistive and inductive loads, including moderate overloads	690V	le	Α	32
Rated operating power				
AC-23A Switching of motor loads or other highly inductive loads		400V	Kw (A)	11 (22)
		690V	Kw (A)	11 (16)
AC-3 Squirrel cage motors: starting, switching off motors during running		400V	Kw (A)	7,5 (14)
	690V	Kw (A)	7,5 (8)	
Rated breaking capability in category AC-23A (cos φ=0,45)		400V	А	176
		690V	А	128
Short circuit protection				
Rated short time withstand current (1s)		lcw	Α	400
Rated short-circuit make capacity		Icm	Α	750
Rated conditional short-circuit current			kA	10
With fuses class gG		500V	А	32
Technical data UL/CSA (sec. UL508)				
General use voltage		Ue	V	600
General use current	600Vac	le	А	30
Rated operating power				
		120V	Hp/FLA	1,5 / -
1 phase - 2 pole		240V	Hp/FLA	3/-
		200V	Hp/FLA	-/-
3 phase - 3 pole		240V	Hp/FLA	7,5 / 22
		480V	Hp/FLA	15 / 21
		600V	Hp/FLA	20 / 22
Line protection fuses (DS size 1: Class RK5, 600Vac, 200kA A.I.C.), (DS size 2: Class J, 600Vac)			A	30
Short Circuit Rating@600Vac			kA	5
Mechanical characteristics				
Mechanical life (120 cycles/hour)		Operations x10 ⁶		0,03
Connecting capability with flexible wires		Min-Max	mm2	1,5 - 10
Connecting capability with solid wires		Min-Max	mm2	1,5 - 16
Connecting capability with flexible wires		Min-Max	AWG	16/08
Connecting capability with solid wires		Min-Max	AWG	16/06
Terminal screw				M4
Screw tightening torque			Nm	1,7
per a spiritaring soffut			lbf-in	12
Protection degree IEC 529 EN 60529				
Terminals				IP20
Handles				IP66
Ambient conditions				
Operational ambient temperature			°C	-25 ÷ +55
Storage ambient temperature			°C	-25 ÷ +55
Withstand to constant humid according to IEC 60068				sec. IEC 60068-2-78

© 2014 Copyright Bremas Ersce. Subject to change without notice and errors excepted. Data reported in this paper are carefully checked and represent typical values of series production. The descriptions of the device and its applications, contexts of use, details of external controls, information on installation and operation are provided to the best of our knowledge. In any case, this does not mean that the features described may derive legal responsibilities that extend beyond the "Terms and Conditions" of Bremas Ersce. The customer / user is not absolved from the obligation to examine our information and recommendations and the relevant technical regulations before using the products for their own purposes.