

Bremas Ersce SpA Via castellazzo 9 - 20040 Cambiago (MI) Tel +39 02 95651611 Fax +39 02 95651639 www.bremas.eu info@bremas.it

ISO 9001 Certified Quality System

## Cod. CR0160007RT6



(Image is purely indicative)



## Standard and Approvals

- Switch according to IEC/EN 60947-3
- Certified UL60947-4-1A and CAN/CSA C22.2 No. 60947-4-1-07
- Suitable as Manual Motor Controller

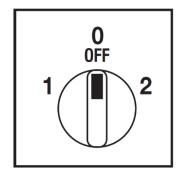


- Change-over swtch 3 pole
- IP20 Protection degree
- Rated operational current le: 16A
- Rated thermal current Ith: 20A
- Rated insulation voltage Ui: 690V
- Rear mounting
- Fixing with 2 screw at 28mm vertical
- Switching angle: 60°
- Class V2 self-extinguishing thermoplastic housing
- Assembled with metal shaft and threaded stud bolts to ensure maximum operating reliability
- Positive opening double break contacts, silver alloy made.

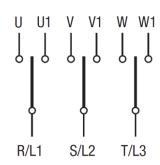
#### Technical characteristics: Knob

- Grey plate 67x67mm and black knob
- IP66 Protection degree
- Fixing:- 2 screw at 28mm vertical

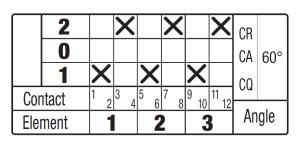
#### Positions



#### Electrical diagram



# Electrical function



© 2017 Copyright Bremas Ersce. Subject to change without notice and errors excepted. Data reported in this paper are carefully checked and represent typical values of series production. The described may derive legal responsibilities that extend beyond the "Terms and Conditions" of Bremas Ersce. The customer / user is not absolved from the obligation to examine our information and recommendations and the relevant technical regulations before using the products for their own purposes.



Cod. CR0160007RT6



 Bremas Ersce SpA

 Via castellazzo 9 - 20040 Cambiago (MI)

 Tel +39 02 95651611

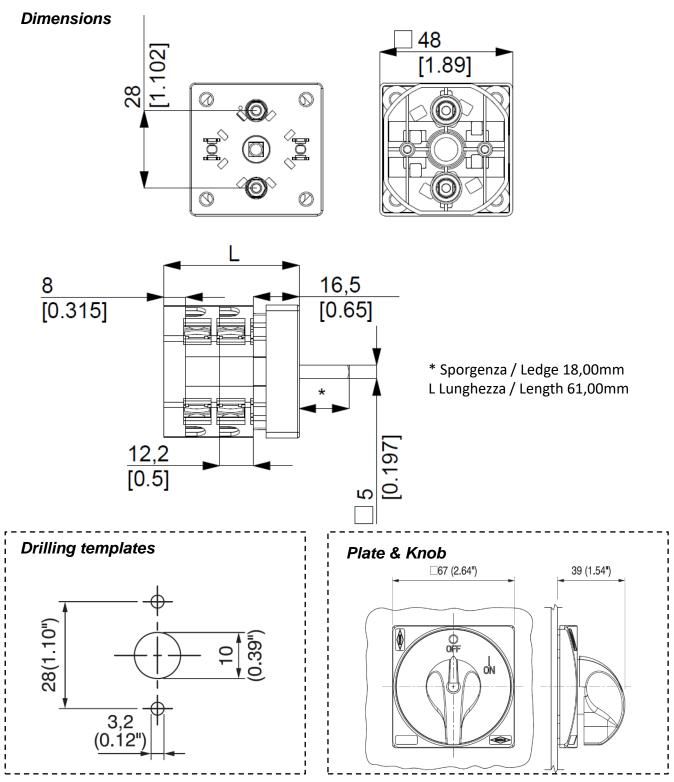
 Fax +39 02 95651639

 www.bremas.eu

 info@bremas.it

ISO 9001 Certified Quality System

measures in mm (in)



© 2017 Copyright Bremas Ersce. Subject to change without notice and errors excepted. Data reported in this paper are carefully checked and represent typical values of series production. The descriptions of the device and its applications, contexts of use, details of external controls, information on installation and operation are provided to the best of our knowledge. In any case, this does not mean that the features described may derive legal responsibilities that extend beyond the "Terms and Conditions" of Bremas Ersce. The customer / user is not absolved from the obligation to examine our information and recommendations and the relevant technical regulations before using the products for their own purposes.



 Bremas Ersce SpA

 Via castellazzo 9 - 20040 Cambiago (MI)

 Tel +39 02 95651611

 Fax +39 02 95651639

 www.bremas.eu

 info@bremas.it

ISO 9001 Certified Quality System

# Cod. CR0160007RT6

Technical data IEC 947-3 EN 60947-3			
Rated insulation voltage	Ui	v	690
Rated operating voltage	Ue	v	690
Rated impulse withstand voltage	Uimp	kV	6
Rated thermal current for open switch	lth	A	20
Rated thermal current for enclosed switch	Ithe	A	20
	ithe		
Rated operation frequency		Hz	50/60
Power dissipation for each pole		W	0,5
Rated operating current			
AC-21A Switching resistive loads, including moderate overloads	le	Α	16
AC-22A Switching of mixed resistive and inductive loads, including moderate overloads	le	A	16
AC-20A Connecting and disconnecting under no loads conditions			-
Rated operating power			
AC-23A Switching of motor loads or other highly inductive loads 3 phase - 3 pole	230V	Kw (A)	4 (14)
	400V	Kw (A)	7,5 (14)
	500V	Kw (A)	-
	690V	Kw (A)	-
AC-23A Switching of motor loads or other highly inductive loads 1 phase - 2 pole	110V	Kw (A)	1,1 (12)
	230V	Kw (A)	2,2 (14)
AC-3 Squirrel cage motors: starting, swtiching off motors during running 3 phase - 3 pole	230V	Kw (A)	3,7 (12)
	400V	Kw (A)	5,5 (10)
	500V	Kw (A)	-
	690V	Kw (A)	-
AC-3 Squirrel cage motors: starting, swtiching off motors during running 1 phase - 2 pole		Kw (A)	0,75 (9)
	230V	Kw (A)	1,5 (8)
	400V	Kw (A)	-
AC-4 Squirrel cage motors: starting, pluggign, inching	230V	Kw (A)	-
	400V	Kw (A)	-
AC-15 Control of a.c electromagnetic loads	230V	А	6
	400V	А	4
Rated breaking capability in AC-23A (cos φ=0,45)	230V	А	112
	400V	A	112
Short circuit protection	4007	~	112
	10000	•	240
Rated short time withstand current	lcw	A	-
Rated short-circuit make capacity	Icm	A	
Rated conditional short-circuit current	-	kA	4
With fuses class gG	500V	A	20
Technical data UL/CSA			
Rated operating voltage	Ue	UL/CSA V	600/-
General use current	le	UL/CSA A	16
Short circuit rating @600Vac		Arms	5000
IFuse size (Class RK5, 600Vac, 200kA A.I.C.)		A	25 (30)
Fuse size (Class RK5, 600Vac, 200kA A.I.C.) Rated operating power		Α	25 (30)
Rated operating power	120V		
	120V	Hp (A)	1 (16)
Rated operating power 1 phase - 2 pole	240V	Нр (А) Нр (А)	1 (16) 2 (12)
Rated operating power	240V 200V	Hp (A) Hp (A) Hp (A)	1 (16) 2 (12) 2 (7,8)
Rated operating power 1 phase - 2 pole	240V 200V 240V	Hp (A) Hp (A) Hp (A) Hp (A)	1 (16) 2 (12) 2 (7,8) 3 (9,6)
Rated operating power 1 phase - 2 pole	240V 200V 240V 480V	Нр (А) Нр (А) Нр (А) Нр (А) Нр (А)	1 (16) 2 (12) 2 (7,8) 3 (9,6) 7,5 (11)
Rated operating power 1 phase - 2 pole 3 phase - 3 pole	240V 200V 240V	Hp (A) Hp (A) Hp (A) Hp (A)	1 (16) 2 (12) 2 (7,8) 3 (9,6)
Rated operating power  1 phase - 2 pole  3 phase - 3 pole Mechanical characteristics	240V 200V 240V 480V 600V	Нр (А) Нр (А) Нр (А) Нр (А) Нр (А) Нр (А)	1 (16) 2 (12) 2 (7,8) 3 (9,6) 7,5 (11) 7,5 (9)
Rated operating power         1 phase - 2 pole         3 phase - 3 pole         Mechanical characteristics         Panel thickness	240V 200V 240V 480V	Hp (A) Hp (A) Hp (A) Hp (A) Hp (A) Hp (A) mm	1 (16) 2 (12) 2 (7,8) 3 (9,6) 7,5 (11) 7,5 (9) 4
Rated operating power  1 phase - 2 pole  3 phase - 3 pole Mechanical characteristics	240V 200V 240V 480V 600V	Нр (А) Нр (А) Нр (А) Нр (А) Нр (А) Нр (А)	1 (16) 2 (12) 2 (7,8) 3 (9,6) 7,5 (11) 7,5 (9)
Rated operating power         1 phase - 2 pole         3 phase - 3 pole         Mechanical characteristics         Panel thickness	240V 200V 240V 480V 600V	Hp (A) Hp (A) Hp (A) Hp (A) Hp (A) Hp (A) mm	1 (16) 2 (12) 2 (7,8) 3 (9,6) 7,5 (11) 7,5 (9) 4
Rated operating power         1 phase - 2 pole         3 phase - 3 pole         Mechanical characteristics         Panel thickness	240V 200V 240V 480V 600V	Hp (A) Hp (A) Hp (A) Hp (A) Hp (A) Hp (A) mm Cycles x 10 <sup>6</sup>	1 (16) 2 (12) 2 (7,8) 3 (9,6) 7,5 (11) 7,5 (9) 4 2
Rated operating power  1 phase - 2 pole  3 phase - 3 pole  Mechanical characteristics  Panel thickness  Mechanical life	240V 200V 240V 480V 600V Max	Hp (A) Hp (A) Hp (A) Hp (A) Hp (A) Hp (A) mm Cycles x 10 <sup>6</sup>	1 (16) 2 (12) 2 (7,8) 3 (9,6) 7,5 (11) 7,5 (9) 4 2
Rated operating power         1 phase - 2 pole         3 phase - 3 pole         Mechanical characteristics         Panel thickness         Mechanical life         Connection according to IEC 9471-1 and EN 50947-1	240V 200V 240V 480V 600V Max	Hp (A) Hp (A) Hp (A) Hp (A) Hp (A) Hp (A) mm <u>Cycles x 10<sup>6</sup></u> Cycles/hr	1 (16) 2 (12) 2 (7,8) 3 (9,6) 7,5 (11) 7,5 (9) 4 2 120
Rated operating power         1 phase - 2 pole         3 phase - 3 pole         Mechanical characteristics         Panel thickness         Mechanical life         Connection according to IEC 9471-1 and EN 50947-1         Connecting capability       With flexible	240V 200V 240V 480V 600V Max wires <u>Min-Max</u> Min-Max	Hp (A) Hp (A) Hp (A) Hp (A) Hp (A) Hp (A) Mp (A) Cycles x 10 <sup>6</sup> Cycles x 10 <sup>6</sup> Cycles x 10 <sup>6</sup> Cycles x 10 <sup>6</sup> AWG	1 (16) 2 (12) 2 (7,8) 3 (9,6) 7,5 (11) 7,5 (9) 4 2 120 2 2x1,5-4 16-10
Rated operating power  1 phase - 2 pole  3 phase - 3 pole  Mechanical characteristics Panel thickness Mechanical life Connection according to IEC 9471-1 and EN 50947-1 Connecting capability With flexible With flexible With solid w	240V 200V 240V 480V 600V Max wires <u>Min-Max</u> Min-Max	Hp (A) Hp (A) Hp (A) Hp (A) Hp (A) Hp (A) Mp (A) Hp (A) Cycles x 10 <sup>6</sup> Cycles x 10 <sup>6</sup> Cycles/hr Mm <sup>2</sup> AWG mm <sup>2</sup>	1 (16) 2 (12) 2 (7,8) 3 (9,6) 7,5 (11) 7,5 (9) 4 2 120 2x1,5-4 16-10 2x1,5-6
Rated operating power  1 phase - 2 pole  3 phase - 3 pole  Mechanical characteristics Panel thickness Mechanical life Connection according to IEC 9471-1 and EN 50947-1 Connecting capability With fiexible With fiexible With solid w Connection terminal screw dimensions	240V 200V 240V 480V 600V Max wires <u>Min-Max</u> Min-Max	Hp (A) Hp (A) Hp (A) Hp (A) Hp (A) Hp (A) Mp (A) Cycles x 10 <sup>e</sup> Cycles x 10 <sup>e</sup> Cycles/hr mm <sup>2</sup> AWG mm <sup>2</sup> Type	1 (16) 2 (12) 2 (7.8) 3 (9.6) 7,5 (11) 7,5 (9) 4 2 2 4 2 2 4 2 2 4 5 4 16-10 2 2 4,5-6 M3,5
Rated operating power         1 phase - 2 pole         3 phase - 3 pole         Mechanical characteristics         Panel thickness         Mechanical life         Connection according to IEC 9471-1 and EN 50947-1         Connecting capability         With flexible         With solid w         Connection terminal screw dimensions         Screw tightening torque	240V 200V 240V 480V 600V Max wires <u>Min-Max</u> Min-Max	Hp (A) Hp (A) Hp (A) Hp (A) Hp (A) Hp (A) Mp (A) Hp (A) Cycles x 10 <sup>6</sup> Cycles x 10 <sup>6</sup> Cycles/hr Mm <sup>2</sup> AWG mm <sup>2</sup>	1 (16) 2 (12) 2 (7,8) 3 (9,6) 7,5 (11) 7,5 (9) 4 2 120 2x1,5-4 16-10 2x1,5-6
Rated operating power         1 phase - 2 pole         3 phase - 3 pole         Mechanical characteristics         Panel thickness         Mechanical life         Connection according to IEC 9471-1 and EN 50947-1         Connecting capability         With flexible         With solid w         Connection terminal screw dimensions         Screw tightening torque         Protection degree IEC 529 EN 60529	240V 200V 240V 480V 600V Max wires <u>Min-Max</u> Min-Max	Hp (A) Hp (A) Hp (A) Hp (A) Hp (A) Hp (A) Mm Cycles x 10 <sup>6</sup> Cycles/hr mm <sup>2</sup> AWG mm <sup>2</sup> Type Nm	1 (16) 2 (12) 2 (7,8) 3 (9,6) 7,5 (11) 7,5 (9) 4 2 120 2x1,5-4 16-10 2x1,5-6 M3,5 1
Rated operating power         1 phase - 2 pole         3 phase - 3 pole         Mechanical characteristics         Panel thickness         Mechanical life         Connection according to IEC 9471-1 and EN 50947-1         Connecting capability         With flexible         With solid w         Connection degree life 529 EN 60529         Terminals	240V 200V 240V 480V 600V Max wires <u>Min-Max</u> Min-Max	Hp (A) Hp (A) Hp (A) Hp (A) Hp (A) Hp (A) Mp (A) Cycles x 10 <sup>e</sup> Cycles x 10 <sup>e</sup> Cycles/hr mm <sup>2</sup> AWG mm <sup>2</sup> Type	1 (16) 2 (12) 2 (7.8) 3 (9.6) 7,5 (11) 7,5 (9) 4 2 2 4 2 2 4 2 2 4 5 4 16-10 2 2 4,5-6 M3,5
Rated operating power  1 phase - 2 pole  3 phase - 3 pole  Mechanical characteristics Panel thickness Mechanical life  Connection according to IEC 9471-1 and EN 50947-1  Connecting capability  Connecting capability  Connecting capability  Connection terminal screw dimensions Screw tightening torque Protection degree IEC 529 EN 60529 Terminals  Ambient conditions	240V 200V 240V 480V 600V Max wires <u>Min-Max</u> Min-Max	Hp (A) Hp (A) Hp (A) Hp (A) Hp (A) Hp (A) Cycles x 10 <sup>6</sup> Cycles x 10 <sup>6</sup> Cycles/hr Cycles/hr Mm <sup>2</sup> AWG mm <sup>2</sup> AWG mm <sup>2</sup> Type Nm	1 (16) 2 (12) 2 (7,8) 3 (9,6) 7,5 (11) 7,5 (9) 4 2 120 2x1,5-4 16-10 2x1,5-6 M3,5 1 20
Rated operating power         1 phase - 2 pole         3 phase - 3 pole         Mechanical characteristics         Panel thickness         Mechanical life         Connection according to IEC 9471-1 and EN 50947-1         Connecting capability         With flexible         With solid w         Connection terminal screw dimensions         Screw tightening torque         Protection degree IEC 529 EN 60529         Terminals         Ambient conditions         Operating ambient temperature	240V 200V 240V 480V 600V Max wires <u>Min-Max</u> Min-Max	Hp (A) Hp (A) Hp (A) Hp (A) Hp (A) Hp (A) Mp (A) Cycles x 10 <sup>6</sup> Cycles/hr Cycles/hr Mm <sup>2</sup> AWG mm <sup>2</sup> AWG mm <sup>2</sup> IVP Nm IP	1 (16) 2 (12) 2 (7,8) 3 (9,6) 7,5 (11) 7,5 (9) 4 2 120 2x1,5-4 16-10 2x1,5-6 M3,5 1 20 -25 ÷ +55
Rated operating power         1 phase - 2 pole         3 phase - 3 pole         Mechanical characteristics         Panel thickness         Mechanical life         Connection according to IEC 9471-1 and EN 50947-1         Connection according to IEC 9471-1 and EN 50947-1         Connection capability         With flexible         With solid w         Connection terminal screw dimensions         Screw tightening torque         Protection degree IEC 529 EN 60529         Terminals         Ambient conditions         Operating ambient temperature         Storage ambient temperature	240V 200V 240V 480V 600V Max wires <u>Min-Max</u> Min-Max	Hp (A) Hp (A) Hp (A) Hp (A) Hp (A) Hp (A) Cycles x 10 <sup>6</sup> Cycles x 10 <sup>6</sup> Cycles/hr Cycles/hr Mm <sup>2</sup> AWG mm <sup>2</sup> AWG mm <sup>2</sup> Type Nm	$\begin{array}{c} 1 \ (16) \\ 2 \ (12) \\ 2 \ (7.8) \\ 3 \ (9.6) \\ 7.5 \ (11) \\ 7.5 \ (11) \\ 7.5 \ (11) \\ 7.5 \ (12) \\ \\ \\ \\ \\ \\ \\ \\ \\ \\ \\ \\ \\ \\ \\ \\ \\ \\ \\$
Rated operating power         1 phase - 2 pole         3 phase - 3 pole         Mechanical characteristics         Panel thickness         Mechanical life         Connection according to IEC 9471-1 and EN 50947-1         Connecting capability         With flexible         With solid w         Connection terminal screw dimensions         Screw tightening torque         Protection degree IEC 529 EN 60529         Terminals         Ambient conditions         Operating ambient temperature	240V 200V 240V 480V 600V Max wires <u>Min-Max</u> Min-Max	Hp (A) Hp (A) Hp (A) Hp (A) Hp (A) Hp (A) Mp (A) Cycles x 10 <sup>6</sup> Cycles/hr Cycles/hr Mm <sup>2</sup> AWG mm <sup>2</sup> AWG mm <sup>2</sup> IVP Nm IP	1 (16) 2 (12) 2 (7,8) 3 (9,6) 7,5 (11) 7,5 (9) 4 2 120 2x1,5-4 16-10 2x1,5-6 M3,5 1 20 -25 ÷ +55

© 2017 Copyright Bremas Ersce. Subject to change without notice and errors excepted. Data reported in this paper are carefully checked and represent typical values of series production. The descriptions of the device and its applications, contexts of use, details of external controls, information on installation and operation are provided to the best of our knowledge. In any case, this does not mean that the features described may derive legal responsibilities that extend beyond the "Terms and Conditions" of Bremas Ersce. The customer / user is not absolved from the obligation to examine our information and recommendations and the relevant technical regulations before using the products for their own purposes.